

# PSk2-15 CS-F65-20

# **Solar Surface Pump System**

# **System Overview**

 $\begin{array}{ccc} \mbox{Head} & \mbox{max. 45 m} \\ \mbox{Flow rate} & \mbox{max. 94 m}^{3} \mbox{/h} \end{array}$ 

## **Technical Data**

### Controller PSk2-15

- High efficiency solar pump controller
- Hybrid power (solar / grid / generator) support with LORENTZ SmartSolution
- Inputs for water meter, pressure sensors, digital switches
- Simple configuration with LORENTZ PumpScanner Android™App
- Onboard data logging and system monitoring
- Inbuilt applications for constant pressure, constant flow and daily amount
- Integrated Sun Sensor
- Active temperature management
- Integrated MPPT (Maximum Power Point Tracking)

 Power
 max. 15 kW

 Input voltage
 max. 850 V

 Optimum Vmp\*\*
 > 575 V

 Motor current
 max. 24 A

 Efficiency
 max. 98 %

 Ambient temp.
 -30...50 °C

 Enclosure class
 IP54

#### Motor AC DRIVE CS-F 11kW

- · Highly efficient 3-phase AC motor
- Frequency: 25...51 Hz

 Motor speed
 1.400...2.905 rpm

 Power factor
 0,87

 Insulation class
 F

 Enclosure class
 IPX4

#### Pump End PE CS-F65-20

- Premium materials
- Optional: dry running protection
- Centrifugal pump



### Pump Unit PUk2-15 CS-F65-20 (Motor, Pump End)

Water temperature max. 70 °C Suction head acc. to COMPASS sizing

#### **Standards**

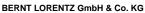
 $\epsilon$ 

2006/42/EC, 2004/108/EC, 2006/95/EC

IEC/EN 61702:1995, IEC/EN 62253 Ed.1

The logos shown reflect the approvals that have been granted for this product family. Products are ordered and supplied with the approvals specific to the market requirements.

\*\*Vmp: MPP-voltage under Standard Test Conditions (STC): 1000 W/m² solar irradiance, 25 °C cell temperature

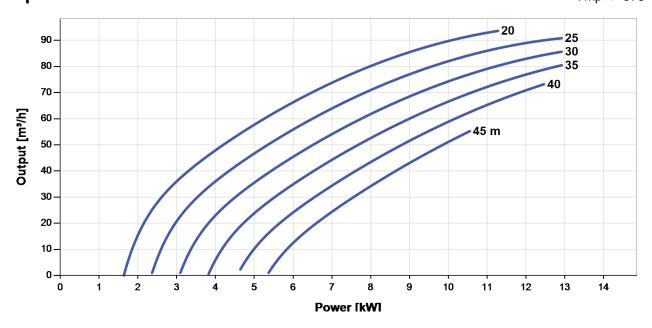




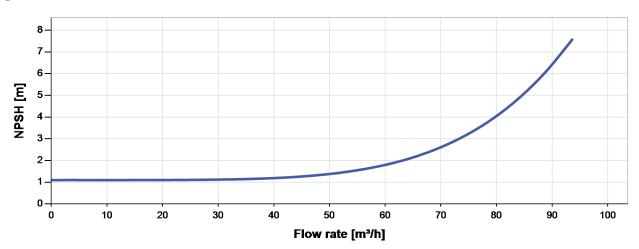
# PSk2-15 CS-F65-20

# **Solar Surface Pump System**

Pump Chart Vmp\* > 575 V



## **NPSH**



The NPSH (Net Positive Suction Head) is NOT the operating suction head. To calculate the operating suction head please refer to the installation manual.

 $^{\star}\text{Vmp: MPP-voltage under Standard Test Conditions (STC): } 1000 \text{ W/m}^{2} \text{ solar irradiance, } 25 \text{ }^{\circ}\text{C cell temperature}$ 







# PSk2-15 CS-F65-20

# **Solar Surface Pump System**

# **Dimensions and Weights**

D = 9.0 mm

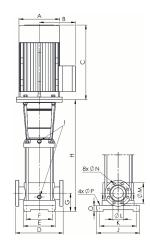
D1 = 226 mm

Controller

## Controller H = 500 mmH1 = 450 mmH2 = 421 mmW1 = 320 mmW2 = 290 mm

### **Pump Unit**

A = 330 mm B = 255 mmC = 490 mm $D = 365 \, mm$ E = 245 mmF = 190 mmG = 140 mmH = 754 mmI = G1/2"J = 330 mmK = 266 mmL = 100 mmM = 180 mmN = 18 mmO = 45 mmP = 14 mm



Net weight
18 kg
182 kg

Pump Unit 107 kg Motor Pump End 75 kg